Greene County Weekly COVID-19 Snapshot

Week Ending September 18, 2021

Total Cases	Total Deaths	Total Incidence (cases per 100,000)	*Test Positivity Rate
2051	45	15096.4	11.8% (9/1-9/14)

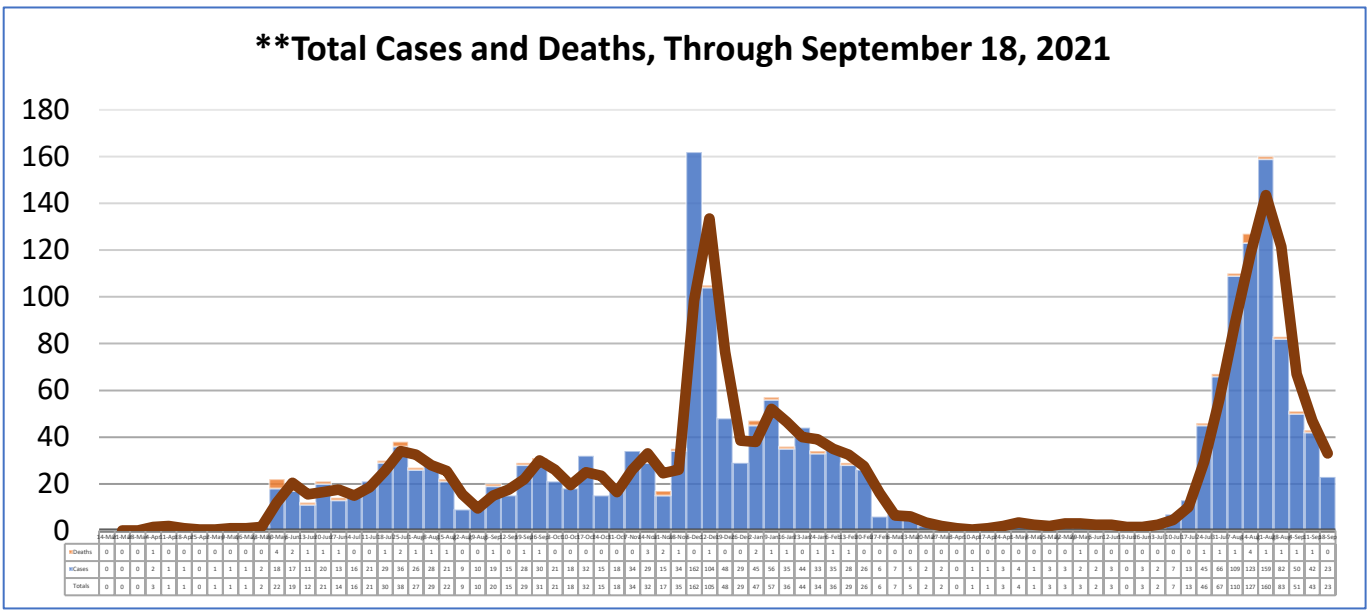

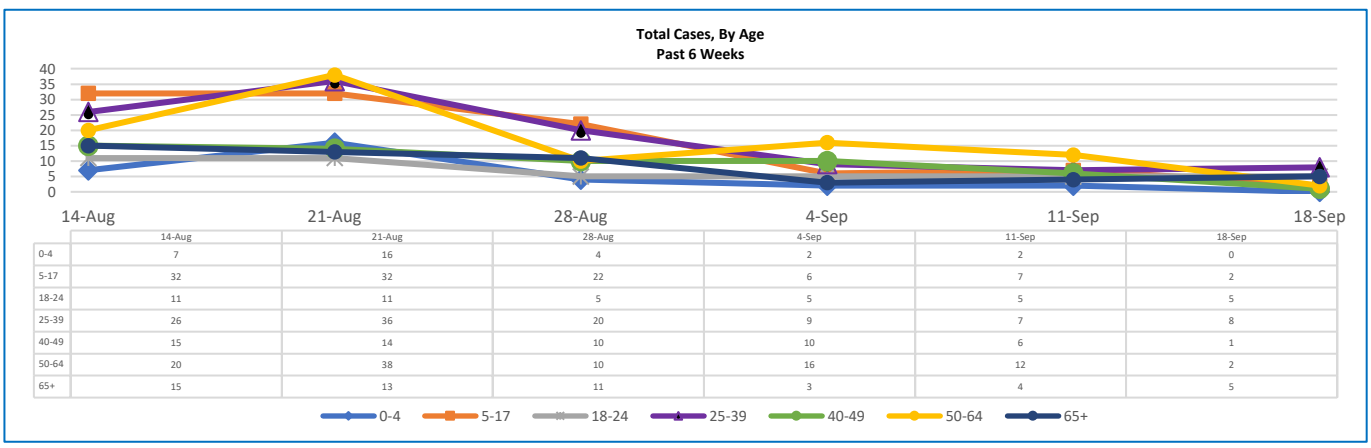

	14-Aug	21-Aug	28-Aug	4-Sep	11-Sep	18-Sep
0-4	7	16	4	2	2	0
5-17	32	32	22	6	7	2
18-24	11	11	5	5	5	5
25-39	26	36	20	9	7	8
40-49	15	14	10	10	6	1
50-64	20	38	10	16	12	2
65+	15	13	11	3	4	5

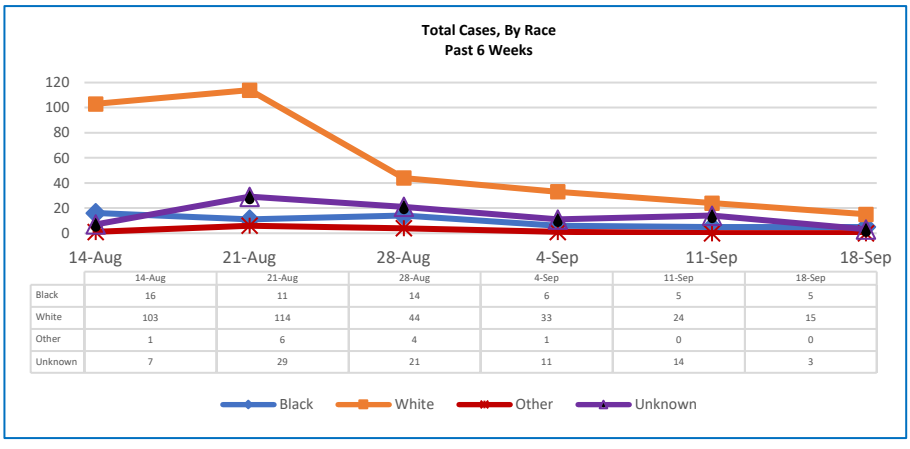

	14-Aug	21-Aug	28-Aug	4-Sep	11-Sep	18-Sep
Black	16	11	14	6	5	5
White	103	114	44	33	24	15
Other	1	6	4	1	0	0
Unknown	7	29	21	11	14	3

9/11/2021 – 9/18/2021	
# Cases via Suspected Community Transmission	23
# Cases via Outbreaks	0

Outbreak Explanation

During the week of 9/11-9/18, there were no cases/patients associated with an outbreak.

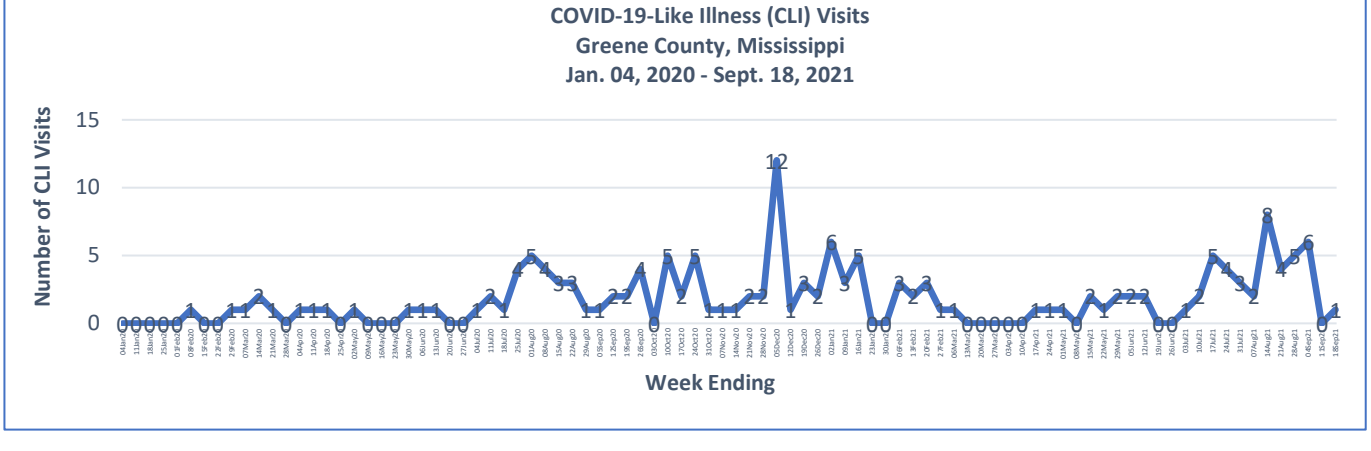

*Counties with test percent positivity <5.0% or with <20 tests in past 14 days: Green; test percent positivity 5.0%-10.0% or with <500 tests and <2000 tests/100k and >10% positivity over 14 days: Yellow; >10.0% and not meeting the criteria for "Green" or "Yellow": Red. Test positivity is rounded to the nearest tenth of a percent before classifying. Reference: Centers for Medicare and Medicaid Services

**Provisional Data: Illnesses occurring during the last two weeks may not yet have been reported and/or represented.