Attala County Weekly COVID-19 Snapshot

Week Ending October 16, 2021

Total Cases	Total Deaths	Total Incidence (cases per 100,000)	*For the current COVID-19 County-Level of Community Transmission, see below
3305	89	18185.3	

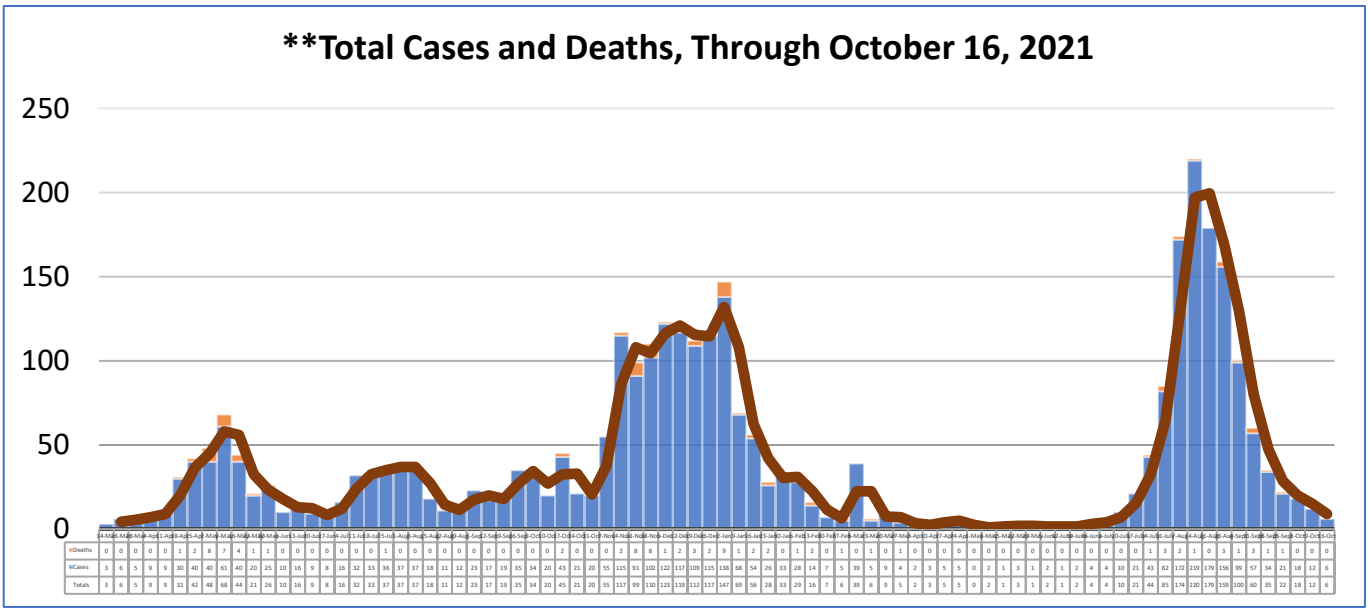

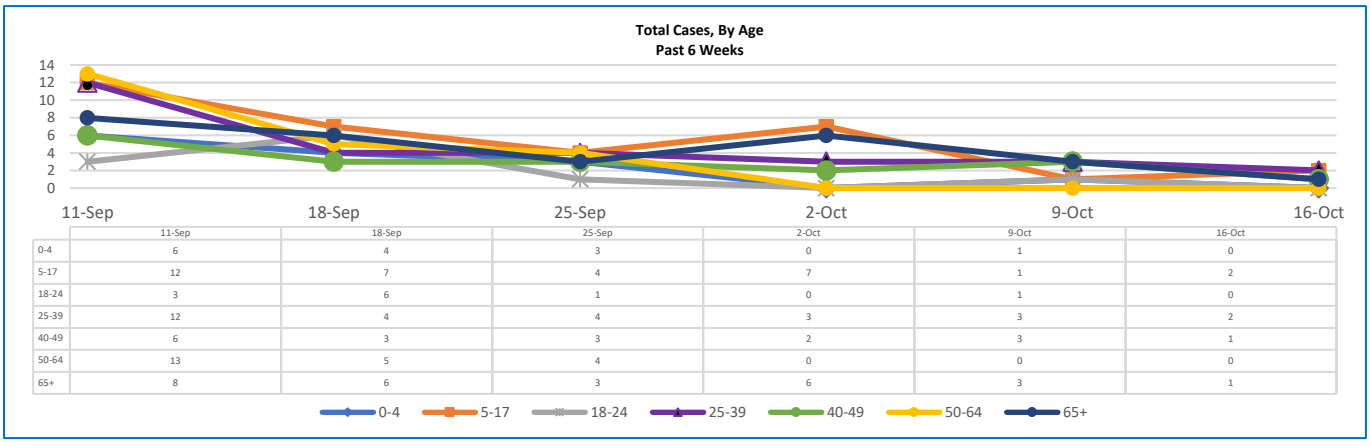

	11-Sep	18-Sep	25-Sep	2-Oct	9-Oct	16-Oct
0-4	6	4	3	0	1	0
5-17	12	7	4	7	1	2
18-24	3	6	1	0	1	0
25-39	12	4	4	3	3	2
40-49	6	3	3	2	3	1
50-64	13	5	4	0	0	0
65+	8	6	3	6	3	1

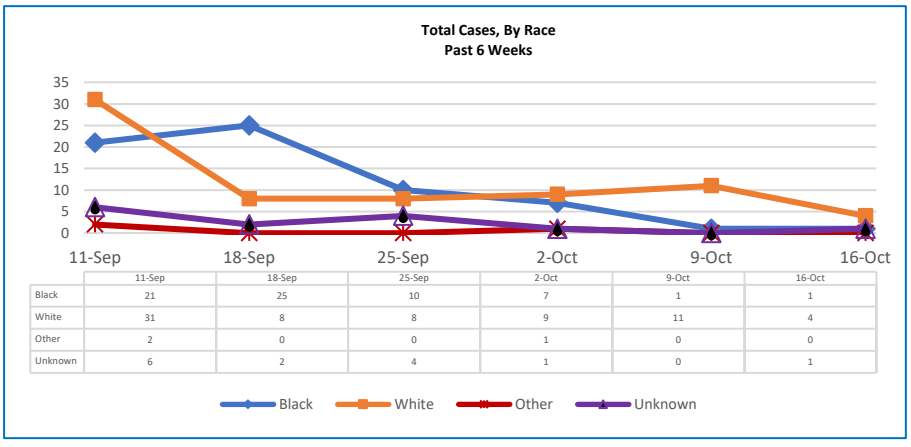

	11-Sep	18-Sep	25-Sep	2-Oct	9-Oct	16-Oct
Black	21	25	10	7	1	1
White	31	8	8	9	11	4
Other	2	0	0	1	0	0
Unknown	6	2	4	1	0	1

10/10/2021 – 10/16/2021	
# Cases via Suspected Community Transmission	5
# Cases via Outbreaks	1

Outbreak Explanation

During the week of 10/10-10/16, one (1) case/patient was associated with an outbreak in a Long-Term Care Facility (LTCF).

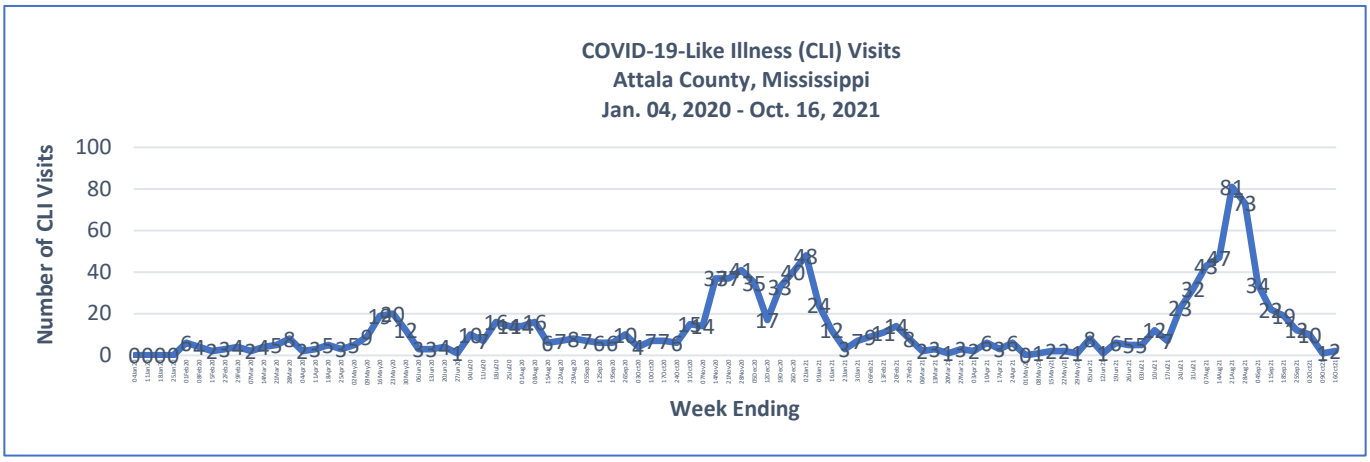

*Website Link for current COVID-19 County-Level of Community Transmission: https://covid.cdc.gov/covid-data-tracker/#county-view